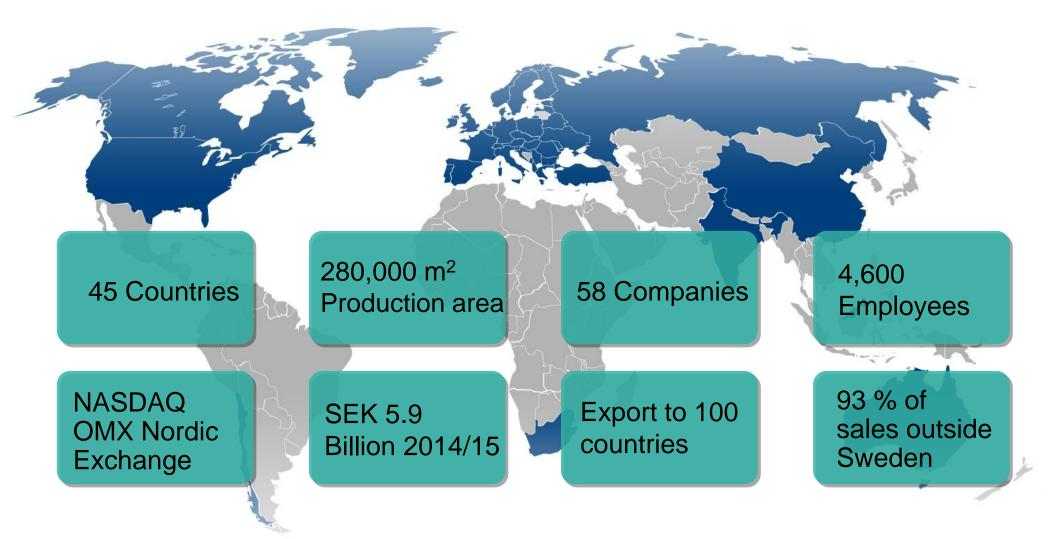


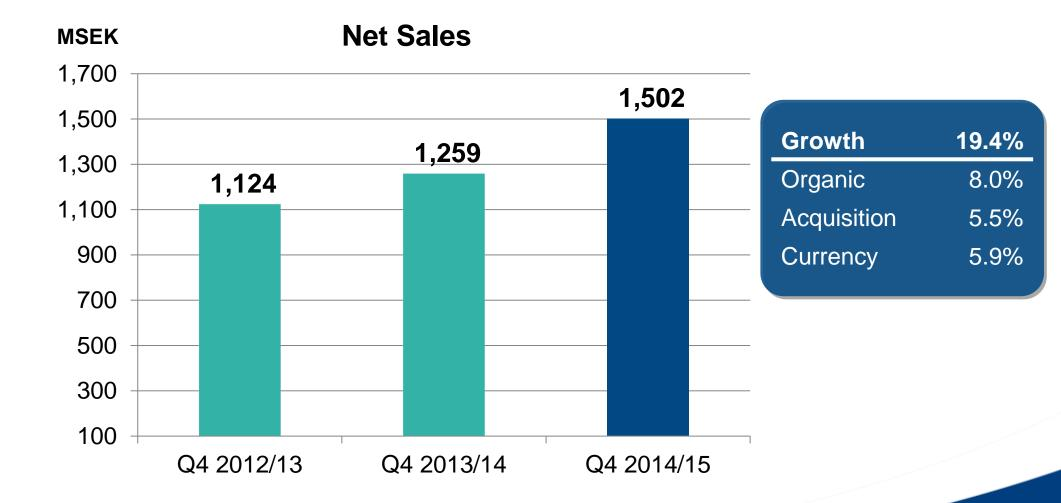


**Systemair Year End Report – Q4 2014/15** Gerald Engström, CEO Anders Ulff, CFO

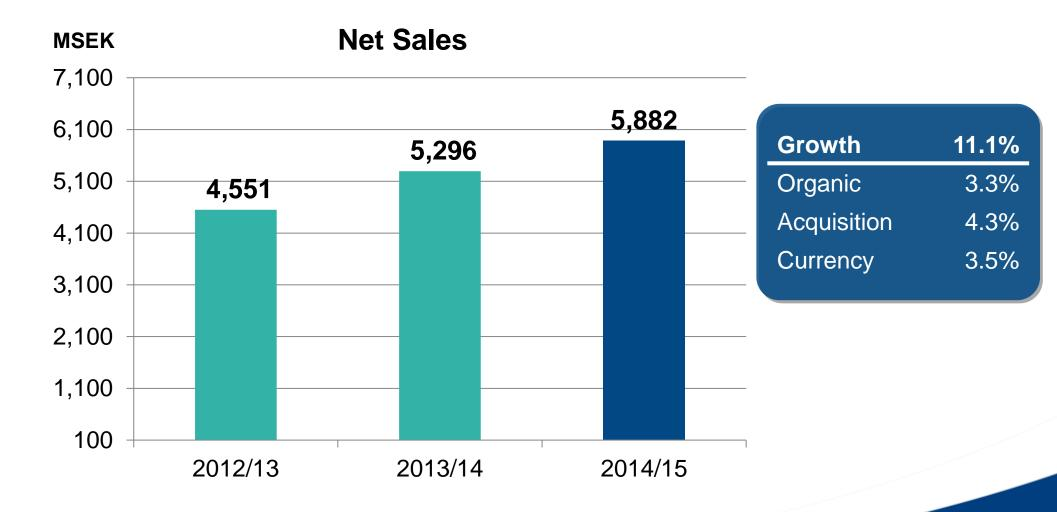
#### **Ventilation World Wide**



### Q4 - 21 successive quarters of organic growth



#### **Net Sales – Full Year**



#### Result – Q4 2014/15

	Q4 2014/15	Q4 2013/14
Net sales, MSEK	1,502	1,259
EBIT, MSEK	55	25
EBIT, %	3.7	2.0
Profit after tax, MSEK	29	21*

\* Excludes a capital gain of SEK 246 million from the sale of the Company's shareholding in Lindab.



#### **Result – Full Year 2014/15**

	12 months 2014/15	12 months 2013/14
Net sales, MSEK	5,882	5,296
EBIT, MSEK	377	317
EBIT, %	6.4	6.0
Profit after tax, MSEK	310	193*

\* Excludes a capital gain of SEK 246 million from the sale of the Company's shareholding in Lindab.

HH:

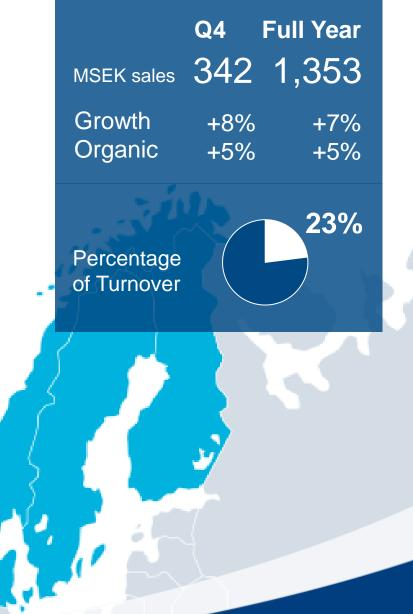
🆑 system**air** 

#### **Cash flow statement – Full Year**

	12 months 2014/15	12 months 2013/14
Operating profit	376.8	316.9
Changes in working capital	-192.8	-95.2
Acquisition of subsidiaries	-86.0	-139.8
Investments in fixed assets	-211.0	-338.0
Sale of financial assets	-	652.2
Cash flow from financing activities	110.2	-398.2
Cash and cash equivalents at close of period	187.8	123.3

#### **Nordic** Quarterly Comments

- Both the Swedish and Finnish sales show good growth
- Norway increases sales
- Sales in Denmark decreased slightly



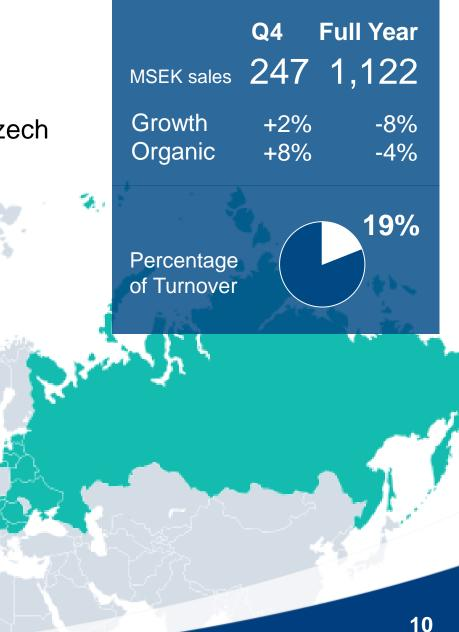
## Western Europé

- Several markets in the region performed well during the period, including Portugal, United Kingdom, Netherlands, Germany and Italy.
- The increase was attributable above all to the acquisition of Airwell, France, and Camair, Belgium.



## Eastern Europé & CIS

- Sales increased notably in Poland, the Czech Republic and Slovakia.
- Sales in Russia decreased by 17 percent during the quarter.



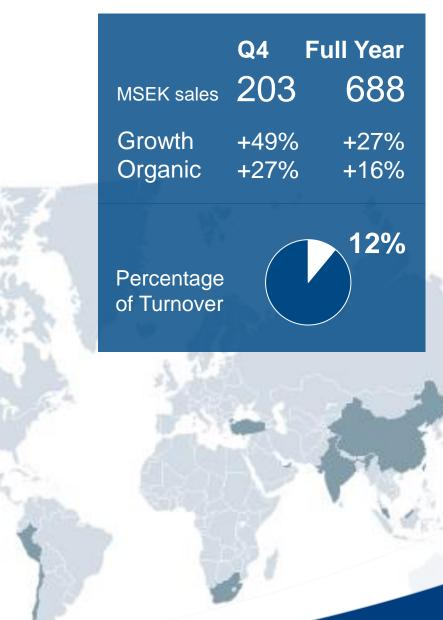
#### **North America**

 The US market has increased during the period, while the Canadian retreated somewhat



#### **Other markets**

- The markets in India and China showed good growth during the quarter.
- Development in the Middle East was good



## Acquisitions during the period Menerga, Norway

- Menerga AS, market leader in swimming pool ventilation and distributor for Menerga products in Norway.
- The company is located in Hvalstad outside Oslo including a national service organization
- Achieved a turnover of SEK 55 million in 2014
- 17 employees



## Acquisitions during the period Lautner Energiespartechnik GmbH

- Manufacturer of high efficiency rotary heat exchangers for air handling units and data center cooling
- Factory and headquarters in Helmstadt, Germany with 17 employees
- Expected turnover EUR 2 million
- Founded in 1991





# Acquisitions during the year Airwell, France





- Manufacturer of air conditioning products for the commercial market
- The production facility in Tillières comprises 38,000 m<sup>2</sup>
- Estimated annual turnover of 30 million Euros
- 207 employees

## Acquisitions during the year Camair, Belgium

- Supplying products for air conditioning and ventilation systems for the commercial market in Belgium
- Located in Seneffe 40 km south of Brussels
- The acquisition includes a modern property of 3,000 m<sup>2</sup> comprising offices, showroom and warehouse
- Estimated turnover of € 7 million for the calendar year 2014
- 22 employees



## Acquisitions during the year Airwell, Germany

- Distributor of products for air conditioning and ventilation systems for the commercial market in Germany
- Located in Frankfurt with office and warehouse
- Estimated turnover of € 7 million for the coming year
- 15 employees



# Inauguration of production facility in Malaysia

雄良錧

Production facility of 16,000 m<sup>2</sup> of which 1,000 m<sup>2</sup> offices and 1,000 m<sup>2</sup> to new technical laboratory

Central warehouse for Southeast Asia

Production of fans, axial fans, air distribution products and assembly of AHU's Stemain

#### **Investments in Slovakia**

пцп

- Extension of the production facility in Slovakia
- Doubled the size of the production plant
- Investment approximately EUR 4.5 million

#### **Investments in China**

- Factory covers 8,400 m<sup>2</sup> of which 1,400 m<sup>2</sup> is for office and exhibition
- Production of commercial air handling units
- Expected to start during summer 2015
- Wujiang Industrial Park in Suzhou

#### **Modern and Efficient production**

BOUCTOUCHE, CANADA TILLSONBURG, CANADA

**KANSAS CITY, USA** 

DAL, EIDSVOLL, NORWAY AARHUS, DENMARK WAALWIJK, THE NETHERLANDS LANGENFELD, GERMANY WINDISCHBUCH, GERMANY TILLIÉRES, FRANCE

MADRID, SPAIN

SKINNSKATTEBERG, SWEDEN HÄSSLEHOLM, SWEDEN UKMERGE, LITHUANIA MÜLHEIM AN DER RUHR, GERMANY BRATISLAVA, SLOVAKIA MARIBOR, SLOVENIA MILANO, ITALY

ISTANBUL, TURKEY

WUJIANG, CHINA • • NEW DELHI, INDIA

HYDERABAD, INDIA

KUALA LUMPUR, MALAYSIA

More than 280,000 m<sup>2</sup> of production area in 22 factories in 17 countries

## Interesting orders: Office tower in Warsaw, Poland

- Systemair will deliver more than 3,000 reversible heat pumps.
- Order value approx. EUR 3.4 million





Interesting orders: Tunnel ventilation to Norway

- Systemair has delivered tunnel ventilation to Byfjord and Mastrafjord tunnels in Norway
- Order value approx. 2 MEUR

## Interesting orders: Classroom ventilation, USA

- Changeair delivers 200 air handling units to 11 schools in Waterford and Clawson in Michigan
- Order value approx. 1.5 MUSD

#### **Systemair Roadshow**

Systemair has visited 50 cities in Sweden and met more then 1,500 customers. 🕷 systemair

systemair

During autumn 2015 the trailer will continue to Finland and after that to Norway and Denmark. Systemair Roadshov

## Systemair group sales resources and activities. Powerful impact on the market !

- 134 countries where we have sales activities.
- 57 Systemair companies with sales team.
- 837 sales people, out of these 477 on the road.
- 81,100 customer visits annually.
- 1,250 local customer events annually, like technical seminars and trainings.
- 70 international and local exhibitions annually.





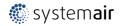
Growth 12 %

Equtiy/asset ratio

EBIT-margin

Dividend

**30 %** approx.



## Growth for 40 years

MSEK		$\rightarrow$				
6,000						
5,500						
5,000						
4,500						
4,000						
3,500						
3,000				$\sim$		1000
2,500					8	5
2,000		A		<u> </u>		AV1
1,500	0	10			V.L	
1,000		1				
500		1.1.1	- 18 M 21 - 5	ES IP		A AN
0		CARE /				
	97/98 98/99 99/0	0 00/01 01/02 02/03 0	03/04 04/05 05/06 06/07	07/08 08/09 09/1	0 10/11 11/12 12	13 13/14 14/15

## Welcome with questions!